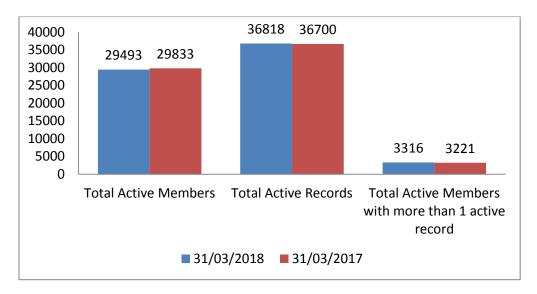
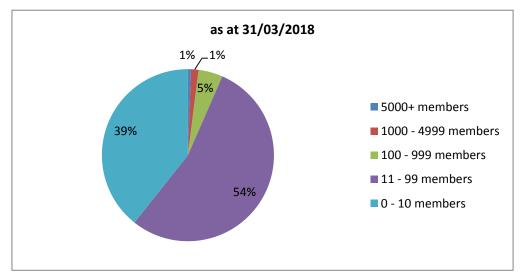
Annex 1 - Active membership



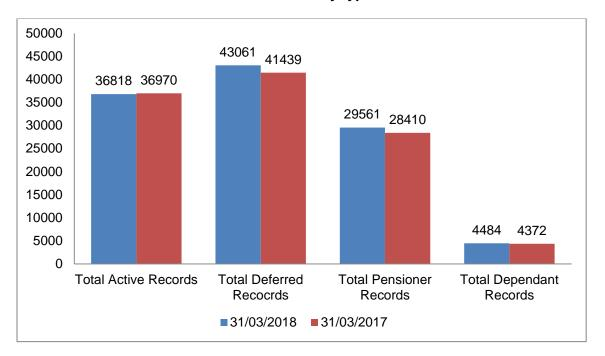
	31/03/18	31/03/17	+/-
Total Active Members	29493	29833	- 340
Total Active Records	36818	36700	+118
Total Active Members with more than 1 active record	3316	3221	+95

Annex 2 - Employers / active member ratio



	31/03/18	31/03/17	+/-
Number of employers with 5000+ members	2	2	-
Number of employers with between 1000 and 4999 members	5	5	-
Number of employers with between 100 and 999 members	19	16	+3
Number of employers with between 11 and 99 members	209	147	+62
Number of employers with between 0 and 10 members	152	116	+36
Total	387	286	+101

Annex 3 – Total number of member records by type



	31/03/18	31/03/17	+/-
Total Active Records	36818	36970	-152
Total Deferred Records	43061	41439	+1622
Total Pensioner Records	29561	28410	+1151
Total Dependant Records	4484	4372	+112